

# Provincial eHealth Viewer: CareConnect

Presented by Oliver Thompson, Director, Provincial eHealth Projects

Date: June 17, 2023

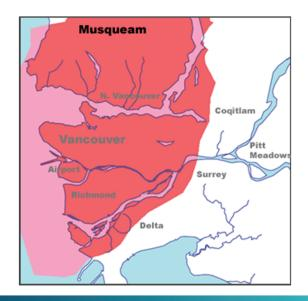




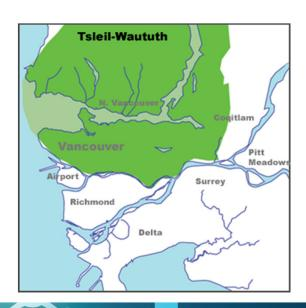


#### LAND ACKNOWLEDGEMENT

We would like to acknowledge that today we are coming together from a number of ancestral, traditional, and unceded territories. Those of us in Vancouver are meeting and learning on the territories of the x<sup>w</sup>məθkwəy əm (Musqueam), kwxwú7mesh (Squamish), and Səl ĭlwətaʔ/Selilwitulh (TsleilWaututh) Nations. Whether we are located in this area or in another territory across B.C., we acknowledge these homelands and recognize and respect Indigenous people as the original peoples of these lands.







#### WHAT IS CARECONNECT?



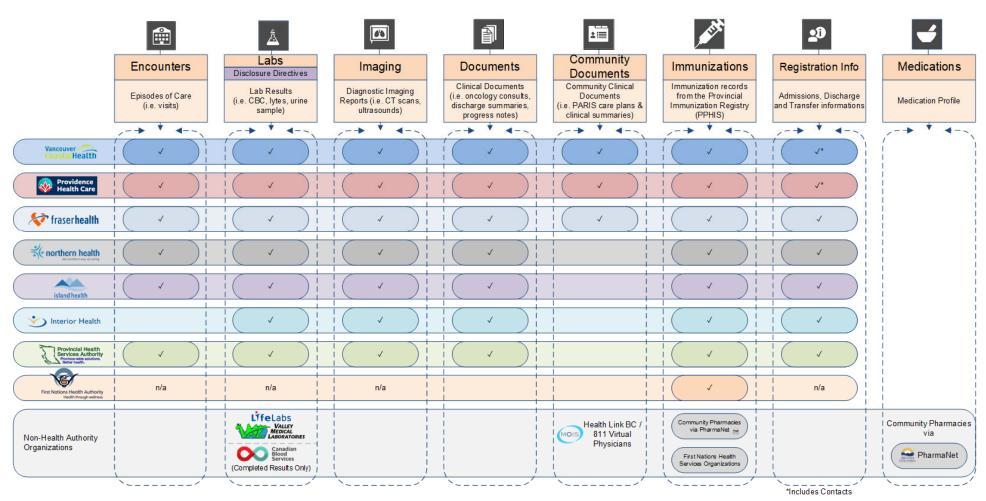
#### CareConnect is the Provincial eHealth Viewer

- A secure, view-only Electronic Health Record (EHR)
- Provides patient-centric information to support healthcare providers in their delivery of patient care
- Offers authorized healthcare providers 24/7 access to an integrated, provincial view of clinical information
- CareConnect Website: <a href="http://www.phsa.ca/health-professionals/clinical-tools-applications/careconnect/clinical-data-available">http://www.phsa.ca/health-professionals/clinical-tools-applications/careconnect/clinical-data-available</a>



#### **Data Summary**

CareConnect 6.5 Updated: April 5, 2023



Data within CareConnect is a subset of information available from different sources and is not necessarily exhaustive or portray the patient's complete medical record history. (e.g. the document types that each health authority made available to CareConnect may vary, some information may not be available due to privacy restrictions, etc.)

#### CLINICAL BENEFITS - WHY CARECONNECT?



#### Who Uses CareConnect?

- Widely-deployed across all BC Health Authorities
- Community-based users include:
  - Physicians
    - Private clinics, HealthlinkBC, Long Term Care, etc.
  - Physician Support Staff
    - Medical Office Assistants, etc.
  - Nurse Practitioners and Registered Nurses
  - Pharmacists
  - Technicians (Canada Blood Services)

>5,600 users

## Accessing CareConnect

#### 1 EMR (with Patient Context)

After enabling access with your Service Provider

- Find patient record in OscarEMR
- 2. Click the 'CareConnect' button
- 3. Sign on with BC Services app on your phone
- 4. Acknowledge correct patient

within 20 seconds

#### 2 Secure Website

- Open CareConnect website
- 2. Sign on with BC Services app on your phone
- 3. Search for patient using PHN
- 4. Acknowledge correct patient

within 40 seconds

## Next Steps

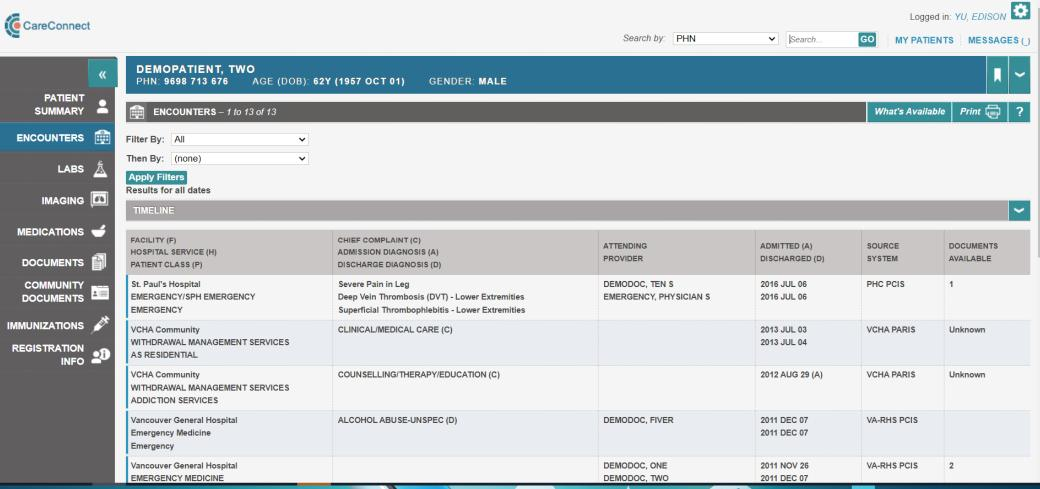
Dedicated Deployment Team ready to support you with your enrolment, either:

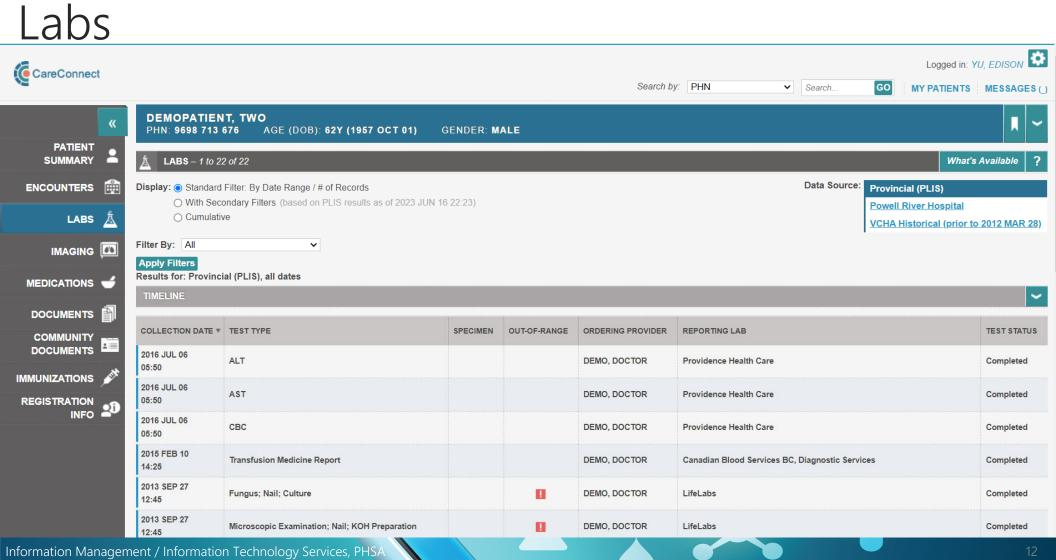
- Individually visit <u>How To Request Access</u>
- Via Group please email <u>private.careconnect@phsa.ca</u>



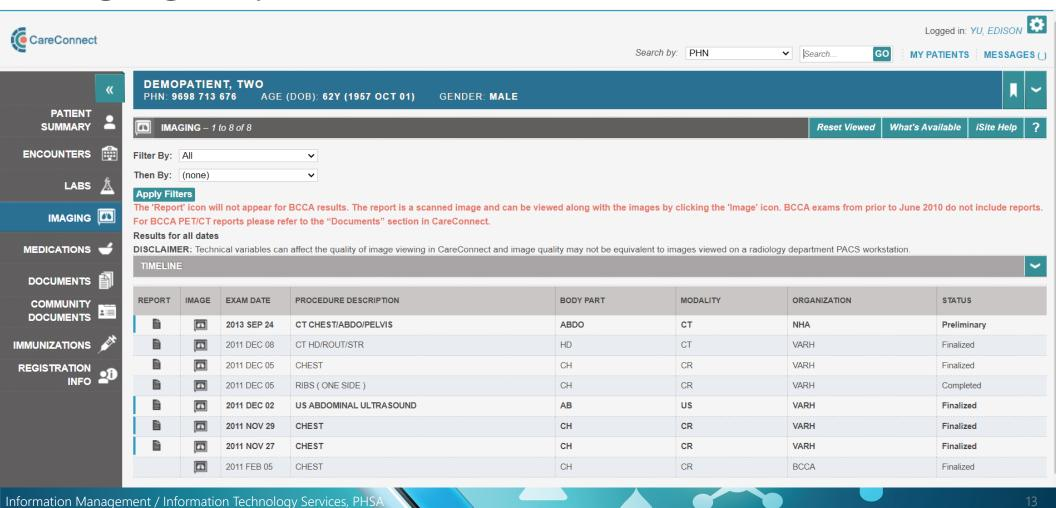


### Clinical Encounters

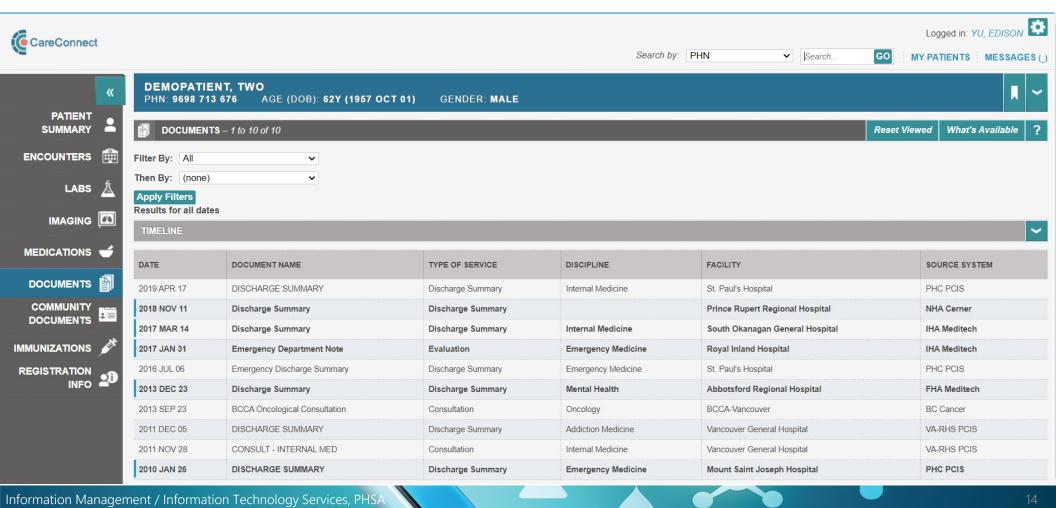




## Imaging Reports



## Hospital Documents



## **Immunizations**

